CNET Hardware Reference Manual



8CHANNEL DIGITAL INPUT/OUTPUT MODULE cnD08-08

MAR 2016 ©2016 COMIZOA, All rights reserved

> Hardware Manual Revision : 1.0.1 Revision Data 2016. 03. 04

COMputer Innovation is Zoomed by Our Affection

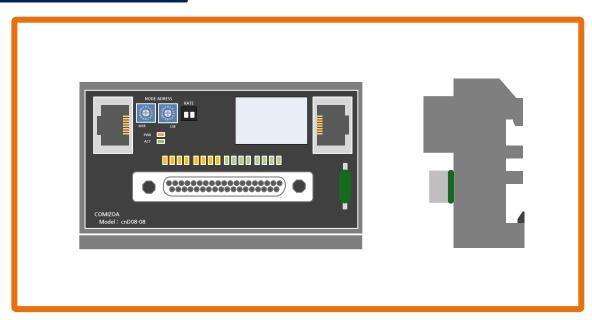


Table Of Contents

1	개요	1
2	제품사양	2
3	Wiring	4
4	Device ID Setting	5
5	Indicators	5
6	C-NET Baud Rate Setting	5



개요



CNET Series - cnD08-08 (Digital NPN Input 8ch/ NPN Output 8ch)

cnD08-08은 커미조아의 CNET 기반 제어기의 16채널 Digital 입출력 모듈입니다. 각 채널의 내부 제어신호와 외부 입출력 신호는 포토커플러를 사용하여 절연됩니다. 본 매뉴얼은 cnD08-08의 하드웨어 구성과 기능에 대해 설명하는 하드웨어 매뉴얼 입니다. CNET 시스템의 전반적인 내용은 CNET product System reference 매뉴얼을 참조 바랍니다.



제품사양

Digital Input Specification

ITEM	Details
Number of Inputs	Isolated 8 Input
Input type	Current sinking type (NPN)
Innut Level Telerant	Low (Min. 0V ~ Max 1.5V)
Input Level Tolerant	High (Min. 5V ~ Max 24V)
Isolation	1000V Channel to Channel
Input Impedance	3.6 KOhm

Digital Output Specification

ITEM	Details
Number of Outputs	8 output
Output Type (Module)	MOSFET with common ground(NPN)
Isolation	Photo-coupler(Viso=3,000Vrms)
OFF State Current	Max. 100uA / Point
On State Max Sink Current	Max. 500mA / Point
Rds(On state resistance)	Max. 0.5Ω (±5%)
Over-Temperature Shutdown	160°C
Over-Current Shutdown	0.7A (Min.) ~ 2A (Max.)

Power Specification

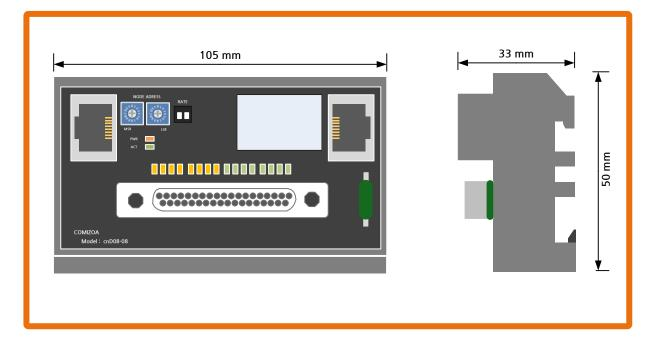
ITEM	Details	
Power Dissipation	120mA @ 24V DC	
Rated Input Voltage	24 V DC (-15%/+20%, ripple ratio within 5%) EN 61131-2	

Environmental Specification

ITEM	Details
Dimension	50 * 105 * 33 (mm)
Install	Industrial DIN rail
Operating Temperature Range	0°C ~ 50°C
Storage Temperature Range	-20°C ~ 80°C
Operating Humidity Range	5% ~ 90%RH, non-condensing
Storage Humidity Range	5% ~ 90%RH, non-condensing



제품사양

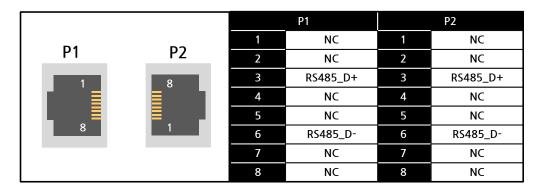


Dimension

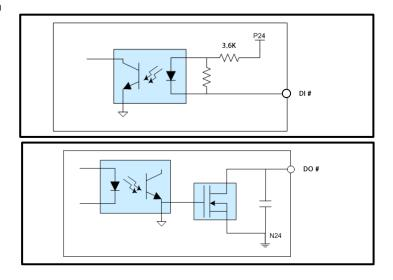


Wiring

RJ45 Connector




Circuit Diagram



PIN MAP

DI/DO Ch 0 ~ 8



1	DO7	2	DO6	3	DO5	4	DO4
5	DO3	6	DO2	7	DO1	8	DO0
9	VDD	10	DI7	11	DI6	12	DI5
13	DI4	14	DI3	15	DI2	16	DI1
17	DI0	18	VDD	19	NC	20	NC
21	NC	22	NC	23	NC	24	NC
25	NC	26	NC	27	NC	28	N24V
29	NC	30	NC	31	NC	32	NC
33	NC	34	NC	35	NC	36	NC
37	NC						



Device ID Setting

$\{ { { { { { { { { { { { { { { { { } } } } } } } } } } } } } } } $	NODE ID setting	MSB(1:0) * 16 + LSB
MSB LSB	NODE ID range	0 ~ 63

Indicators

		PWR ACT	
PWR	SYSTEM POWER LED	ON	SYSTEM POWER(3.3V DC) ON
FVVK	STSTEW FOWER LED	OFF	SYSTEM POWER(3.3V DC) OFF
ACT	C-NET STATE LED	ON	C-NET COMMUNICATION ACTIVATE
		OFF	C-NET COMMUNICATION DEACTIVATE

C-NET Baud Rate Setting

ON	11	2.5Mbps
	10	5Mbps
	01	10Mbps
1 2	00	20Mbps



Hardware Reference Manual Update List

No.	Version	Date	Changes in
1			
2	1.01	2016.03.04	글꼴변경 (나눔고딕, 굴림)

CNET Reference Manual

Copyright holder : COMIZOA *CO.,LTD Copyright (c) by COMIZOA CO.,LTD. All right reserved.* 2016. 03. 04.



COMIZOA *CO.,LTD* http://www.comizoa.com Tel) +82 - 42 - 936 - 6500 Fax) +82 - 42 - 936 - 6507

All the details including figures and programs included in this manual is protected by Korean Copyright. Any parts of this manual can be copied or distributed without COMIZOA's permission.

COMputer Innovation is Zoomed by Our Affection